

# KONE E MONOSPACE® DX VISUAL OPTIONS

This cost-effective machine room-less elevator solution for residential buildings is durable, easy to maintain, and available in a range of attractive car designs that all feature clear, easy-to-use signalization.

# ATTRACTIVE, DURABLE WALL, DOOR, AND FLOORING OPTIONS



\* Anti-stain, anti-fingerprint coating: This specialized coating helps keep colored stainless steel elevator materials looking as good as new by preventing staining and making fingerprints less visible

## **WALL MATERIALS**

#### **BRUSHED STAINLESS STEEL**



ST4 Silver brushed stainless steel ST4AFP with anti-fingerprint coating



ST4LH Silver long hairline

PP18FT

Linen Brown,

fine textured

painted steel



ST2 Gold brushed stainless steel ST2AFP with anti-fingerprint coating

PP20FT

Wool Gray,

fine textured

painted steel



ST5 Copper brushed Bronze brushed Carbon black stainless steel ST5AFP with anti-fingerprint



ST6AFP with

ST7 stainless steel brushed stainless steel anti-fingerprint



ST8

CB Champagne Carbon black Gold brushed brushed stainless steel stainless steel with anti-fingerprint

WS1



ST43 Silver brushed stainless steel

ST43LH

hairline

ST36S Silver Graphics, Silver Chain, Silver long

ST37S

**ETCHED STAINLESS STEEL** 

ST40S Silver Polygon, etched stainless etched stainless etched stainless etched stainless



Silver Polygon, Silver Circle,



ST42S

PAINTED STEEL

PP10FT

Pure White.

fine textured

painted steel

METALLIC PAINTED STEEL



METP1FT Champagne, fine textured



METP5FT Trustworthy Blue, fine metallic painted textured metallic painted steel

steel



METP6FT Iron Stone. fine textured



METP7FT Metallic Black fine textured metallic painted metallic painted

WOODEN PRINTED STEEL



WS2 Light wooden Warm wooden printed steel printed steel



WS3 Dark wooden printed steel



MP1 Silver mirror polished stainless steel

TEXTURED

STAINLESS STEEL



MIRROR-POLISHED STAINLESS STEEL

MP4 Copper mirror polished stainless steel



MP5 Carbon Black, mirror polished stainless steel

**TEXTURED** STAINLESS STEEL



Scottish Quad

## **DOOR MATERIALS**

#### **BRUSHED STAINLESS STEEL**



ST4 Silver brushed stainless steel ST4AFP with anti-fingerprint coating



ST4LH Silver long hairline



ST2 Gold brushed stainless steel ST2AFP with anti-fingerprint coating



ST5 stainless steel ST5AFP with anti-fingerprint



ST6 Copper brushed Bronze brushed Carbon black stainless steel ST6AFP with anti-fingerprint



ST7 ST8 brushed stainless steel



Champagne Gold brushed stainless steel



CB Carbon black brushed stainless steel with anti-fingerprint

ST43 Silver brushed stainless steel

ST43LH Silver long hairline

Κ Scottish Quad

## WALL MAP



#### **BRUSHED STAINLESS STEEL**



ST4 Silver brushed stainless steel. AISI304



ST2 Gold brushed stainless Steel



ST43 Silver brushed stainless steel

**PAINTED** 

STEEL

#### PAINTED STEEL



PP10FT PP18FT Pure White. Linen Brown. fine textured fine textured painted steel painted steel



Wool Gray,

fine textured

nainted steel



fine textured

steel

metallic painted

METALLIC PAINTED STEEL

METP5FT Trustworthy

metallic painted steel

Blue, fine

textured

steel

METP6FT

Iron Stone.

fine textured

METP7FT Metallic Black.

fine textured

metallic painted metallic painted steel

steel

ST37S

Silver Chain, etched stainless etched stainless

ST40S Silver Polygon,

**ETCHED STAINLESS STEEL** 



MP1 Silver mirror polished stainless steel



PP10FT Pure White. fine textured painted steel

Copper mirror polished stainless steel

MIRROR-POLISHED

STAINLESS STEEL

#### FLOOR MATERIALS

#### SINGLE-COLOR PVC



D25 Light Brown



D32 Rocky Gray Nordic White



D33 Sandstone **Brown** 



D34 Laurent Black

#### PATTERNED PVC







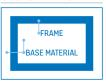




DG16 Warm

DG17 Grey Sand

### **PVC FLOOR** CUSTOMIZATION



MARBLE TILE







Frosty Gray



MT3 White Marble

#### COMPOSITE STONE



M4R / M4H Nature White. composite stone



M5R Pebble Gray, composite stone



M7R Light Sand, composite stone

RFAI

**GRANITE** 



M12R Volakas white, composite stone

## **REAL MARBLE**



N1R Castle Gray stone, marble

N2R

Dark Emperador stone, marble

M3R / M3H Black Golden Sand stone, granite

RUBBER



RC7 Coin pattern, rubber floor

## **SIGNALIZATION**

## KDS 220 - CAREFULLY CRAFTED RELIABILITY

The KDS 220 signalization family provides excellent usability and reliability in a timeless design. Bright contrast LED or LCD displays and black and white operating buttons provide clear guidance for passengers inside the elevator car and on landings, while the sleek steel and tempered glass materials are stylish and durable.

## CAR OPERATING PANEL (COP)

Ø 10 ⋒ 800

... ...

... 000

Partial

hieght COP

**BUTTONS** 

Faceplate finishes Brushed stainless steel

Mounting types Surface mounted: landing, partial height & horizontal COP Flush mounted: full-height COP

2020

Display

7-segment, dot-matrix. STN LCD Amber LED, White LED

**Buttons** 

Round surface mounted. Braille as an option, Square surface mounted with braille for EN81-70-2018. Relief marking round surface button for EN81-70 2021 A1



(TTC keypad)

Horizontal COP (SEC keypad)



Horizontal COP (KDS floor button)

## HALL LANTERNS AND **INDICATORS**





Black glass





Silver

stainless steel



LANDING

1

2000

**(** 

LCS without

**CALL STATION** 





## steel with Braille FINISHES LANDING DEVICES

Dupley I Cl

Silver stainless



0

9999999

**(1)** (\*)

Full

height COP

stainless steel with anti-fingerprint coating












Simplex I Cl

## KSS 280 - MODERN DURABILITY

The KSS 280 signalization family is designed to provide simple, reliable guidance in low and medium-rise residential buildings. Available with a partial or full-height COP, it features a sleek, hardwearing stainless steel faceplate and clear segmented LCD displays for the COP and landing devices.

## CAR OPERATING PANEL (COP)



Flush mounted

Flush mounted



KSL



286

Duplex

270



# **ACCESSORIES**

### **CEILINGS**









LEED/BREEAM and Green Mark

Green Mark

LEED/BREEAM

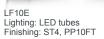
















## **HANDRAILS**



Silver brushed stainless steel AISI304



Round aluminum with black plastic end

Finishing: MP1



Brushed stainless steel, silver, gold, copper, bronze, carbon black, champagne gold, or P70 anti-bacteria finishing



Brushed stainless steel, silver, gold, copper, bronze, carbon black, champagne gold, or P70 anti-bacteria finishing



**SKIRTING** 

Silver, gold, copper, bronze, or carbon black brushed stainless steel







## **BUILD SMARTER**

Our next-generation planning tools help you save time, make the right decisions first time, and plan your elevator down to the very last detail.



## KONE ELEVATOR PLANNER

Get all the technical data you need in one easy-to-use tool, including downloadable CAD and BIM models, as well as detailed elevator specifications.



## KONE CAR DESIGNER

Check out our themed design directions or create your own unique car interior by combining materials, lighting, and accessories, then bring your vision to life with 3D modeling.

## CHECK OUT OUR PLANNING TOOLS

www.kone.com





















